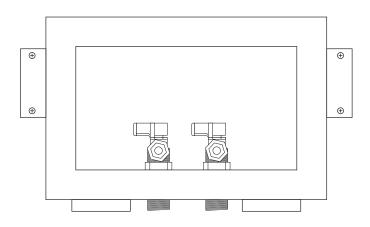
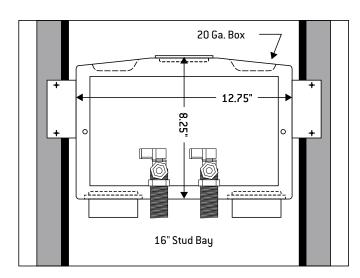


"TT" Series Dual Outlet White Powder Coated WMOB with Quarter-Turn Valves





Specifications:

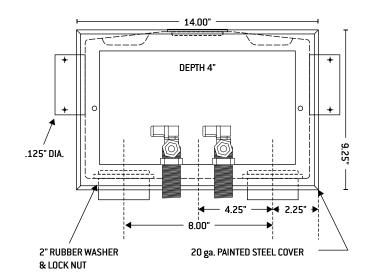
Furnish and install dual outlet white powder coated cold rolled steel washing machine outlet box. Unit shall be Guy Gray product code as manufactured by IPS Corporation.

Box Material:

White Powder Coat on Cold Rolled Steel Finish 20 gauge box with 20 gauge faceplate

Valve & Drain Options:

1/2" Quarter-Turn Domestic valves with MIP/Sweat connection furnished. Slipnut, PVC or ABS drain and locknut kit included. Valves compy with ASME A112.18.1.



PRODUCT	DESCRIPTION	MODEL	UNITS/CASE
82340	1/2" Quarter Turn Domestic MIP/Sweat valves, 2" Slipnut Drain Kit - Dual Outlet	TT200	6
82342	1/2" Quarter Turn Domestic MIP/Sweat valves, 2" PVC Drain Fitting - Dual Outlet	TT200TPPVC	6
82346	1/2" Quarter Turn Domestic MIP/Sweat valves, 2" ABS Drain Fitting - Dual Outlet	TT200TPABS	6

